Forsyth County Water and Wastewater Rate Study

Board of County Commissioners Work Session

June 26, 2018



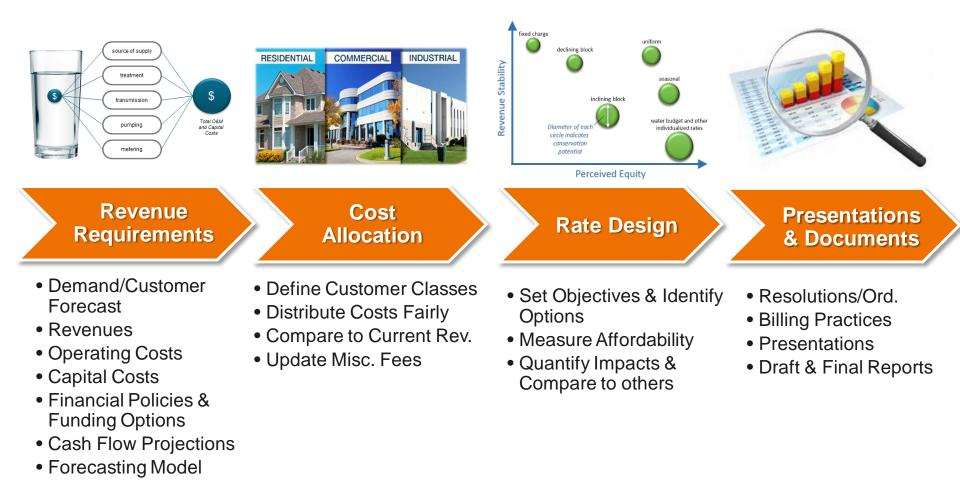


Rate Design Objectives

- Sufficient
- Implementable
- Equitable
- Stable (revenues)
- Predictable (prices)
- Forward looking
- Responsive (reflective of usage)

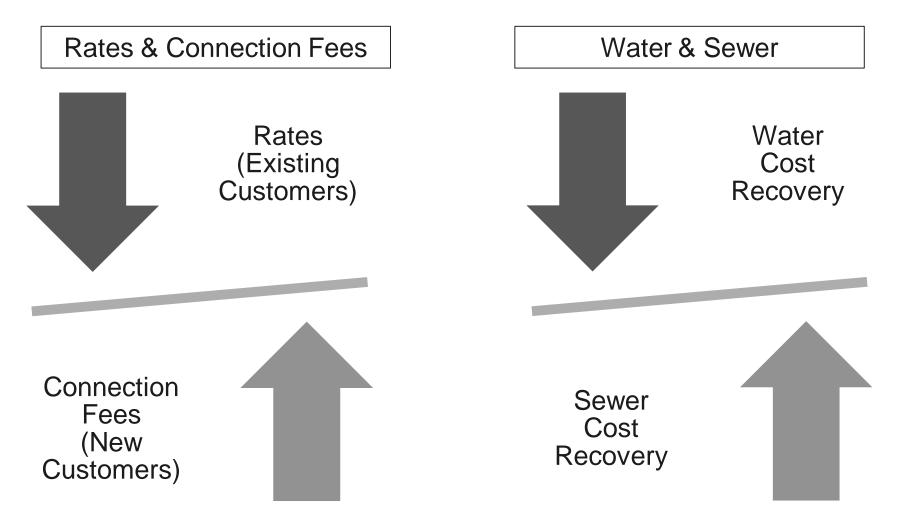
- Affordable
- Consistent (with Utility policies)
- Manageable
- Conservation inducing
- Defensible
- Competitive

Rate Study Process



Our approach is defensible and uses AWWA and WEF guidelines.

Balancing Decisions



Water and Sewer Cost-of-Service Study Test Year FY 2018

Description	Water	Sewer
Current Rate Revenue	\$ 27,534,490	\$ 19,916,257
Total Rate Revenue Req. under COS	\$ 21,662,024	\$ 25,788,723
Over/(Under) Recovery	\$ 5,872,466	\$ (5,872,466)

Smoothed Rate Increases

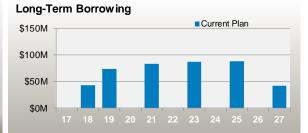
	Water: 3.5% annual increases												
	5	Sewer: 30% increase, then 5.0% annual increases S		SUMN	/IARY	() Stant	0.0						
ROLL CALC SAVE	_			Forsy	th Cou	inty Wa	ater and	d Sewe	er	_	Stantec		ec
	FY 2017	FY 2018	FY 2019	FY 2020	FY 2021	FY 2022	FY 2023	FY 2024	FY 2025	FY 2026	FY 2027	← Cumulative	Rate Change
Override ►	0.00%	3.50%	3.50%	3.50%	3.50%	3.50%	3.50%	3.50%	3.50%	3.50%	3.50%	FY 2022	FY 2027
Water Rate Plan	0.00%	3.50%	3.50%	3.50%	3.50%	3.50%	3.50%	3.50%	3.50%	3.50%	3.50%	41.15%	75.55%
												Cumulative New	Debt Service Pmt.
Override ►	0.00%	30.00%	5.00%	5.00%	5.00%	5.00%	5.00%	5.00%	5.00%	5.00%	5.00%	FY 2022	FY 2027
Sewer Rate Plan	0.00%	30.00%	5.00%	5.00%	5.00%	5.00%	5.00%	5.00%	5.00%	5.00%	5.00%	\$11,099,998	\$23,717,830
Override >	0.00%	3.50%	3.50%	3.50%	3.50%	3.50%	3.50%	3.50%	3.50%	3.50%	3.50%	Scenari	o Testing
Reuse Rate Plan	0.00%	3.50%	3.50%	3.50%	3.50%	3.50%	3.50%	3.50%	3.50%	3.50%	3.50%	WTR/WW EXP Basis	Volume
DSC With Connect. Fees	2.32	2.46	2.23	2.26	1.92	1.97	1.84	1.88	1.79	1.86	1.90		•
DSC Without Connect. Fees	1.28	1.49	1.42	1.48	1.40	1.46	1.38	1.44	1.39	1.46	1.51	Sufficient	coverage
Water Total Cost Recovery %	76.5%	93.9%	122.2%	121.5%	124.4%	119.9%	104.2%	112.6%	115.7%	129.1%	117.4%		
Sewer Total Cost Recovery %	32.3%	43.4%	83.2%	83.6%	82.1%	84.7%	98.1%	91.0%	89.0%	82.0%	88.4%	Date of 2018 Adj.	4/1/2018
Avg Bill (5,000 gal)	\$59.80	\$70.95	\$74.06	\$77.36	\$80.82	\$84.41	\$88.16	\$92.11	\$96.21	\$100.51	\$104.98		











Recommended Water – 3.5% Increase

2018 Fixed C	2018 Fixed Charge								
Meter Size	Residential	Irrigation	Commercial	Hydrant	Reuse				
5/8"	\$ 12.42	\$ 12.42	\$ 12.42	\$ 31.05	\$ 12.42				
1"	15.53	15.53	15.53	31.05	15.53				
1 1/2"	20.70	20.70	20.70	31.05	20.70				
2"	31.05	31.05	31.05	31.05	31.05				
3"	93.15	93.15	93.15	31.05	93.15				
4"	129.38	129.38	129.38	31.05	129.38				
6"	258.75	258.75	258.75	31.05	258.75				
8"	465.75	465.75	465.75	31.05	465.75				

2018 Volumetric Rate						
Customer Class	Tier 1	Tier 2	Tier 3	Tier 4	Tier 5	
Residential	\$ 3.50	\$ 4.73	\$ 6.63	\$ 9.41	\$ 13.65	
Irrigation	7.00	10.50	14.00	17.50	17.50	
Commercial	3.85	3.85	3.85	3.85	3.85	
City \$ Etowah	Match City rate					
Hydrant	4.69	4.69	4.69	4.69	4.69	
Reuse	2.33	2.33	2.33	2.33	2.33	

Residential Water Rate Change

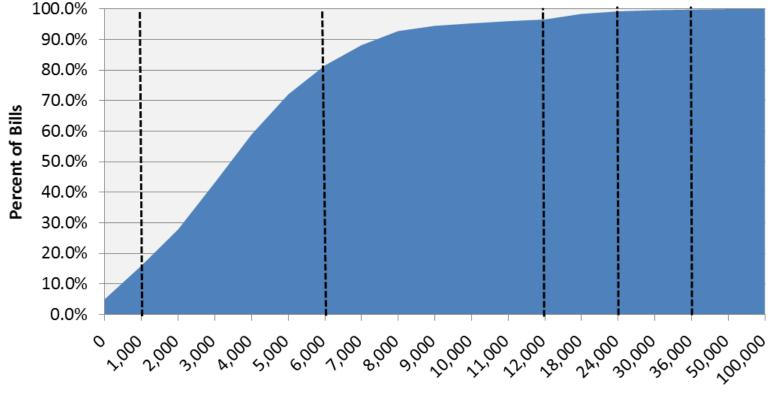
Water Rate Change					
Description	Increase				
Base Charge – 5/8" Meter	\$ 0.42				
	Per 1,000 gallons				
Tier 1 (1,000 – 6,000 gallons)	\$ 0.10				
Tier 2 (6,000 – 12,000 gallons)	0.20				
Tier 3 (12,000 – 24,000 gallons)	0.97				
Tier 4 (24,000 – 36,000 gallons)	1.48				
Tier 5 (over 36,000 gallons)	3.65				

Recommended Sewer – 30.0% Increase

2018 Recommended Rates					
Customer Class	Monthly Fixed Charge	Volumetric Rate (\$ per 1,000 gallons)			
Residential	\$ 13.00	\$ 6.29			
Commercial	\$ 26.00	\$ 6.29			

Sewer Rate Change				
Description	Increase			
Base Charge – 5/8" Meter	\$ 3.00			
Unit Rate per 1,000 gallons	1.45			

Percent of Bills in Tiers Residential, 5/8-inch Meter



Usage

Typical Water Monthly Bill Residential 5/8" 5,000 gallons

Water System Name	Fixed	Volume	Total
Etowah Water & Sewer Authority (Dawson County)	\$ 25.50	\$ 34.02	\$ 59.52
Paulding County	6.00	41.15	47.15
Henry County Water and Sewer Authority	12.64	24.35	36.99
Dawsonville	20.00	16.80	36.80
Douglasville (Douglas County Water & Sewer Authority)	11.14	23.95	35.09
City of Atlanta	6.56	27.98	34.54
Rockdale County Water & Sewer Authority	14.63	18.11	32.74
Gwinnett County	7.50	24.60	32.10
Cherokee County Water and Sewerage Authority	9.00	17.95	26.95
Forsyth County (Recommended Alternative 1 FY 2018)	12.42	14.00	26.42
Clayton County Water Authority	10.05	16.10	26.15
Forsyth County (Existing)	12.00	13.60	25.60
Cobb County	7.00	16.71	23.71
City of Gainesville	6.17	16.90	23.07
Fulton County	7.25	15.25	22.50
City of Cumming (outside City limits)	10.72	11.60	22.32
City of Cumming (inside City limits)	8.22	9.85	18.07
DeKalb County	2.84	13.56	16.40

Typical Sewer Monthly Bill Residential 5/8" 5,000 gallons

Sewer System Name	Fixed	Volume	Total
City of Atlanta	\$ 6.56	\$ 80.89	\$ 87.45
Etowah Water & Sewer Authority (Dawson County)	25.50	41.18	66.68
DeKalb County	6.90	56.70	63.60
City of Gainesville	12.00	49.40	61.40
Douglasville (Douglas County Water & Sewer Authority)	6.22	42.25	48.47
Rockdale County Water & Sewer Authority	14.63	33.05	47.68
Dawsonville	23.00	22.05	45.05
Gwinnett County	5.00	39.90	44.90
Forsyth County (Recommended FY 2018)	13.00	31.45	44.45
City of Cumming (inside City limits)	8.22	34.20	42.42
City of Cumming (outside City limits)	8.22	34.20	42.42
Paulding County	2.50	38.75	41.25
Henry County Water and Sewer Authority	12.64	24.35	36.99
Fulton County	7.25	28.95	36.20
Forsyth County (Existing)	10.00	24.20	34.20
Cherokee County Water and Sewerage Authority	12.60	20.85	33.45
Clayton County Water Authority	10.73	17.16	27.89
Cobb County	-	26.25	26.25

Typical Combined Monthly Bill Residential 5/8" 5,000 gallons

Combined Water & Sewer Bill Survey at 5,000 Gallons per Month

Etowah Water & Sewer Authority (Dawson County) Atlanta **Paulding County City of Gainesville** Douglasville (Douglas County Water & Sewer Authority) Dawsonville **Rockdale County Water & Sewer Authority DeKalb County Gwinnett County** Henry County Water and Sewer Authority Forsyth County (Alternative 1 FY 2018) City of Cumming (outside City limits) City of Cumming (inside City limits) Cherokee County Water and Sewerage Authority Forsyth County **Fulton County Clayton County Water Authority** Cobb County

()	\$126.20
а	\$121.99
:y	\$88.40
e	\$84.47
()	\$83.56
e	\$81.85
y	\$80.42
y	\$80.00
y	\$77.00
y	\$73.98
3)	\$70.87
5)	\$64.74
s)	\$60.49
y	\$60.40
:y	\$59.80
y	\$58.70
y	\$54.04
y	\$49.96

Typical Combined Monthly Bill Residential 5/8" 36,000 gallons

Combined Water & Sewer Bill Survey at 36,000 Gallons per Month

Atlanta	\$1,027.81
Etowah Water & Sewer Authority (Dawson County)	\$740.95
Douglasville (Douglas County Water & Sewer Authority)	\$675.74
Paulding County	\$623.54
DeKalb County	\$622.52
Gwinnett County	\$604.82
City of Gainesville	\$574.20
Henry County Water and Sewer Authority	\$561.08
Forsyth County (Alternative 1 FY 2018)	\$490.22
Clayton County Water Authority	\$478.45
Dawsonville	\$477.50
Cherokee County Water and Sewerage Authority	\$465.90
Rockdale County Water & Sewer Authority	\$462.80
City of Cumming (outside City limits)	\$417.15
Forsyth County	\$403.50
City of Cumming (inside City limits)	\$397.55
Cobb County	\$372.05
Fulton County	\$332.74

Connection Fees Growth Pays for Growth

Water

- Capital costs with asset life greater than 10 years
 - Supply
 - Treatment
 - Transmission / Distribution
- System asset value nets out outstanding principal on related debt

Sewer

- Capital costs with asset life greater than 10 years
 - Treatment
 - Collection
- System asset value nets out outstanding principal on related debt

Water Connection Fee

Existing Fee for 5/8" Meter	Recommended Fee for 5/8" Meter	Difference
\$ 1,600	\$ 2,238	\$ 638

Water Connection Fees

DeKalb County	\$3,100.00
City of Gainesville	\$2,850.00
Clayton County Water Authority	\$2,784.00
Etowah Water & Sewer Authority (Dawson County)	\$2,730.00
Fulton County	\$2,365.00
Forsyth County (Calculated FY 2018)	\$2,238.02
Paulding County	\$2,025.00
Dawsonville	\$2,000.00
Henry County Water and Sewer Authority	\$1,990.00
Douglasville (Douglas County Water & Sewer Authority)	\$1,975.00
Cherokee County Water and Sewerage Authority	\$1,700.00
Cobb County	\$1,650.00
Forsyth County	\$1,600.00
Rockdale County Water & Sewer Authority	\$1,400.00
City of Cumming (inside City limits)	\$1,200.00
City of Cumming (outside City limits)	\$1,200.00
City of Atlanta	\$1,200.00
Gwinnett County	\$1,128.00

Sewer Connection Fee

Existing Base Fee for 5/8" Meter	Existing Low Fee Average ¹	Existing High Fee Average ²	Existing Overall Average	Recommended Base Fee for 5/8" Meter
\$ 5,130	\$ 5,913	\$ 6,957	\$ 6,435	\$ 7,702

Sewer Connection Fees

¹Existing low fee average includes: James Creek basin, Shakerag WRF, and Hampton. ²Existing high fee average includes: Castleberry Road, Mullinax Road Outfall Sewer Line, and City of Cumming/Baldridge Creek.

City of Cumming (high-end fee)	\$8,250.00
Forsyth County (Alternative 1 FY 2018)	\$7,701.56
Forsyth County (high-end fee)	\$7,071.00
City of Atlanta	\$5,930.00
Forsyth County (base fee)	\$5,130.00
Paulding County	\$5,100.00
City of Cumming (base fee)	\$5,000.00
Etowah Water & Sewer Authority (Dawson County)	\$4,754.00
Douglasville (Douglas County Water & Sewer Authority)	\$4,675.00
City of Gainesville	\$4,577.00
Cherokee County Water and Sewerage Authority	\$4,500.00
Gwinnett County	\$4,147.00
Dawsonville	\$4,000.00
Fulton County	\$3,415.00
Rockdale County Water & Sewer Authority	\$2,800.00
Henry County Water and Sewer Authority	\$2,700.00
Cobb County	\$2,400.00
Clayton County Water Authority	\$2,015.00
DeKalb County	\$1,811.93

Ancillary Fees

Fire Protection Charge

- Add fixed monthly charge
- Keep volumetric rate per 1,000 gallons

Other Ancillary Fees

• Minimal changes recommended